


Measuring the Information Society Report 2017



15 November 2017

Esperanza Magpantay
Senior Statistician
ICT Data and Statistics Division
BDT/ITU

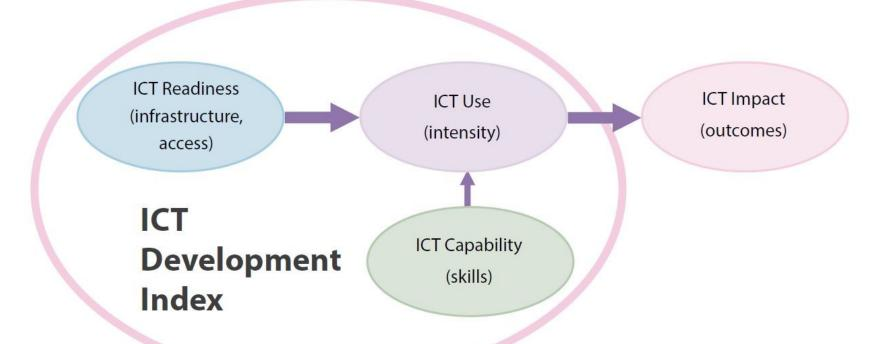
Index

- □ The current state of ICTs
- The ICT Development Index (IDI)
 - Global analysis
 - Regional analysis
- Emerging ICT trends
- Country profiles





IDI Conceptual Framework





The ICT Development Index (IDI)

ICT access	Reference value	(%)	
1. Fixed-telephone subscriptions per 100 inhabitants	60	20	
2. Mobile-cellular telephone subscriptions per 100 inhabitants	120	20	
3. International Internet bandwith (bit/s) per internet user	2'158'212*	20	40
4. Percentage of households with a computer	100	20	
5. Percentage of households with Internet access	100	20	
ICT use	Reference value	(%)	Іст
6. Percentage of individuals using the Internet	100	33	Developmen
7. Fixed-broadband subscriptions per 100 inhabitants	60	33	40 Index
8. Active mobile-broadband subscriptions per 100 inhabitants	100	33	
ICT skills	Reference value		
9. Mean years of schooling	15	33	
10. Secondary gross enrolment ratio	100	33	20
11. Tertiary gross enrolment ratio	100	33	

Note: * This corresponds to a log value of 6.33, which was used in the normalization step.

Source: ITU.

A revised set of indicators will be introduced from IDI 2018



IDI 2017 Top ten

- 1. Iceland
- 2. Korea (Rep.)
- 3. Switzerland
- 4. Denmark
- 5. United Kingdom
- 6. Hong Kong, China
- 7. Netherlands
- 8. Norway
- 9. Luxembourg
- 10. Japan

- For the first time, Icelandtops the IDI rankings in 2017
- European countries and economies in the Asia-Pacific region take the top places
- Top performers have high levels of economic prosperity, literacy and other skills that enable citizens to take full advantage of ICTs



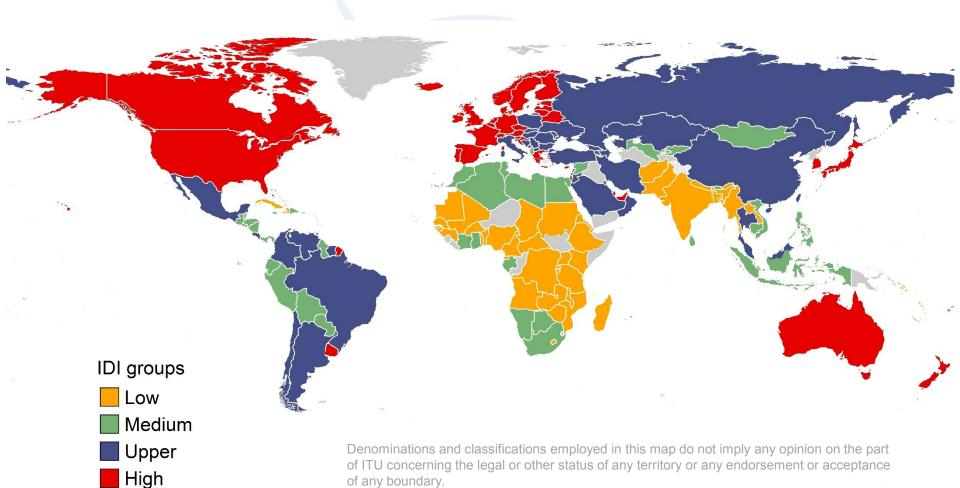
Most dynamic countries

- Improvements were particularly significant in middleincome developing countries
- Most growth in the ICT use sub-index, particularly in mobile broadband

	Change in IDI ranking			Change in IDI value (absolu	ıte)
IDI rank 2017	Country	IDI rank change	IDI rank 2017	Country	IDI value change
95	Uzbekistan	8	118	Namibia	0.57
159	Afghanistan	6	81	Iran (I.R.)	0.54
36	Croatia	6	114	Gabon	0.50
88	Suriname	6	139	Lao P.D.R.	0.47
152	Uganda	6	28	Cyprus	0.47
42	Uruguay	6	111	Indonesia	0.47
139	Lao P.D.R.	5	112	Bolivia	0.47
35	Latvia	5	122	Timor-Leste	0.46
135	Myanmar	5	67	Turkey	0.43
118	Namibia	5	80	China	0.42
122	Timor-Leste	5	135	Myanmar	0.42
67	Turkey	5	95	Uzbekistan	0.42
			130	Nicaragua	0.42



Disparities in IDI value – LDCs falling behind in ICT development



Source: ITU.

Data not available

Index

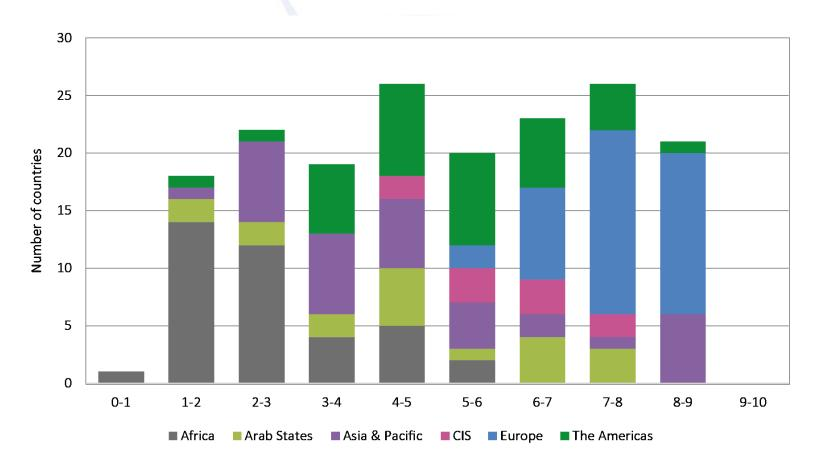
- □ The current state of ICTs
- The ICT Development Index (IDI)
 - Global analysis
 - Regional analysis
- Emerging ICT trends
- Country profiles





Regional IDI

Distribution of IDI values



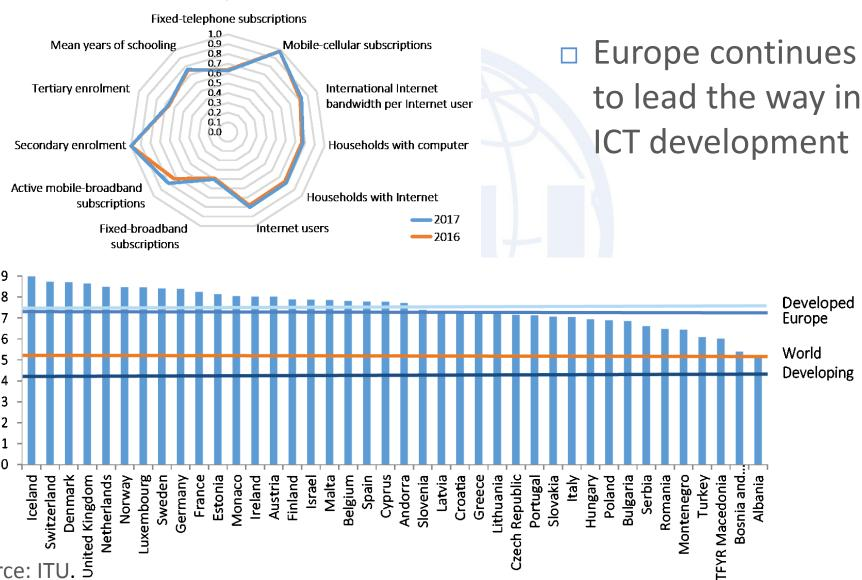
Considerable differences between geographical regions & countries



IDI 2017 values – Europe

Europe

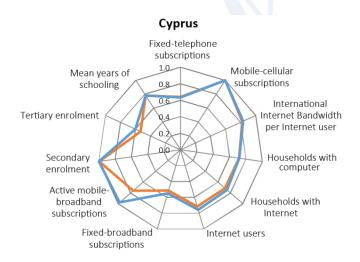
IDI 2017

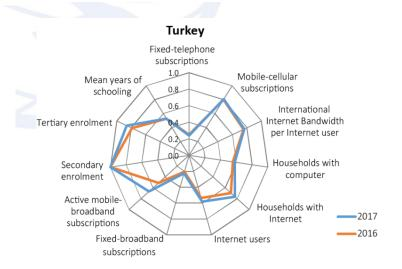


Most dynamic countries – Europe

	Change in IDI ranking				Change in IDI value (absolute)			
IDI rank 2017	Rank region	Country	IDI rank change	IDI rank 2017	Rank region	Country	IDI value change	
36	24	Croatia	6	28	20	Cyprus	0.47	
35	23	Latvia	5	67	37	Turkey	0.43	
67	37	Turkey	5	21	14	Austria	0.32	
7	5	Netherlands	3	36	24	Croatia	0.28	
21	14	Austria	3	58	35	Romania	0.250	
28	20	Cyprus	3	44	28	Portugal	0.247	
50	33	Bulgaria	3					
58	35	Romania	3					

Source: ITU.

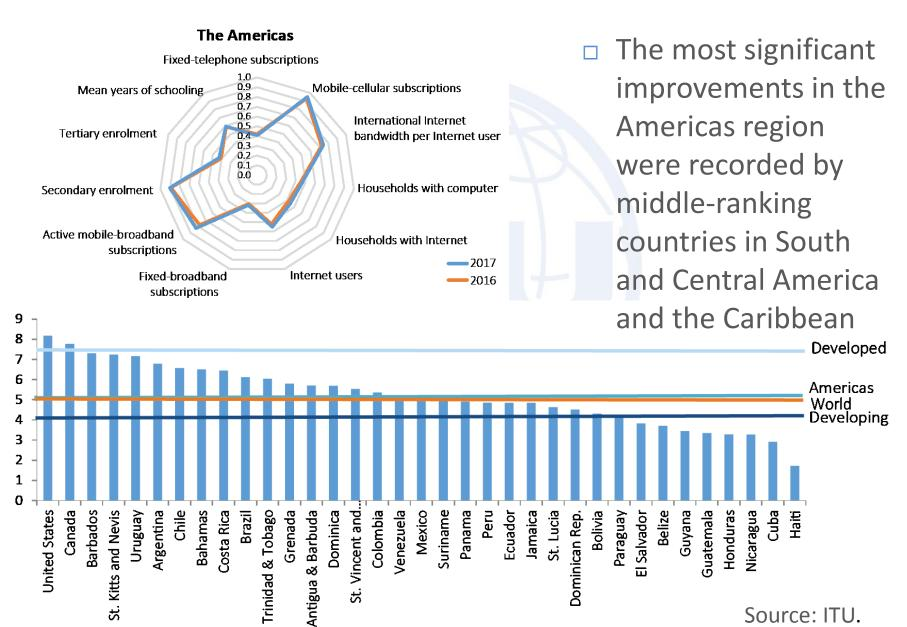






IDI 2017 values – the Americas

IDI 2017



Most dynamic countries – the Americas

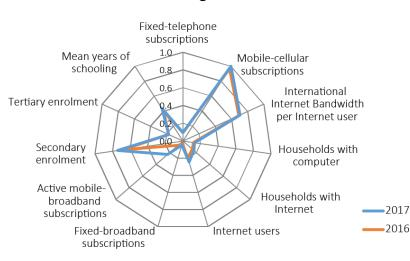
	Chan	ge in IDI ranking		Change in IDI value (absolute)			
IDI rank 2017	Rank region	Country	IDI rank change	IDI rank 2017	Rank region	Country	IDI value change
42	5	Uruguay	6	112	26	Bolivia	0.47
88	19	Suriname	6	130	33	Nicaragua	0.42
73	12	Grenada	4	42	5	Uruguay	0.41
97	22	Ecuador	4	73	12	Grenada	0.40
34	3	Barbados	3	88	19	Suriname	0.38
56	7	Chile	3				
68	11	Trinidad & Tobago	3				
87	18	Mexico	3				
112	26	Bolivia	3				

Source: ITU.

Bolivia

Fixed-telephone subscriptions Mobile-cellular Mean years of subscriptions schooling 0.8 0.6 International Internet Bandwidth Tertiary enrolment per Internet user Households with Secondary computer enrolment Active mobile-Households with broadband Internet subscriptions Fixed-broadband Internet users subscriptions

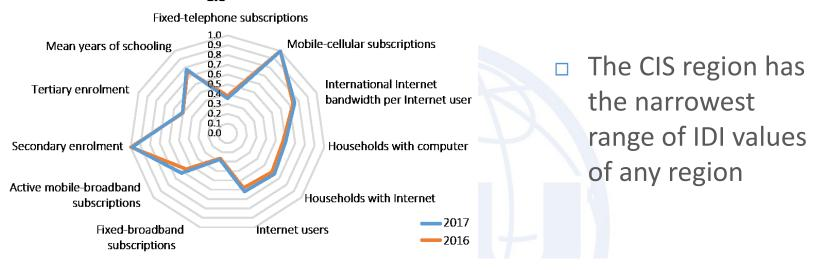
Nicaragua

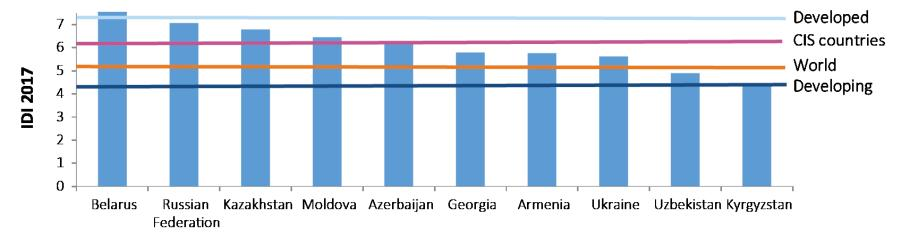




IDI 2017 values — CIS





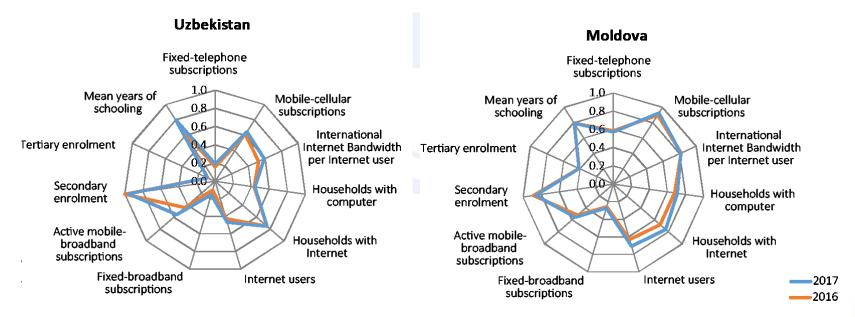


Nore: Georgia exited CIS on 18 August 2009 but is included in the ITU BDT administrative region for the CIS countries.



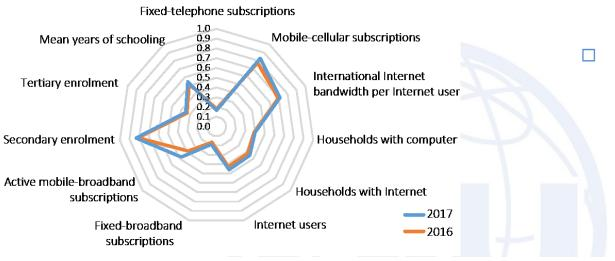
Most dynamic countries – CIS

Change in IDI ranking					Change		
IDI rank 2017	Rank region	Country	IDI rank change	IDI rank 2017	Rank region	Country	IDI value change
95	9	Uzbekistan	8	95	9	Uzbekistan	0.42
59	4	Moldova	4	109	10	Kyrgyzstan	0.31
109	10	Kyrgyzstan	1	79	8	Ukraine	0.31
32	1	Belarus	0	32	1	Belarus	0.26
				59	4	Moldova	0.25

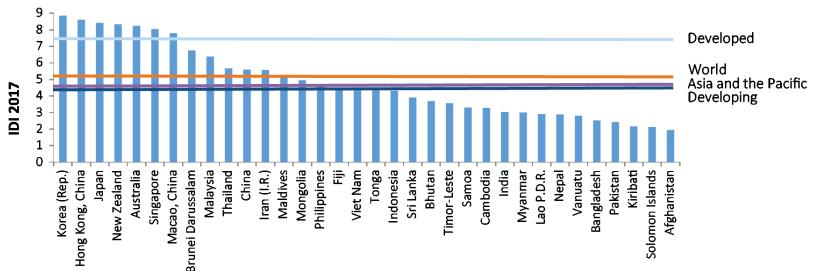


IDI 2017 values – Asia and the Pacific

Asia & Pacific



Asia and the
Pacific is the most
heterogeneous
region in terms of
ICT development

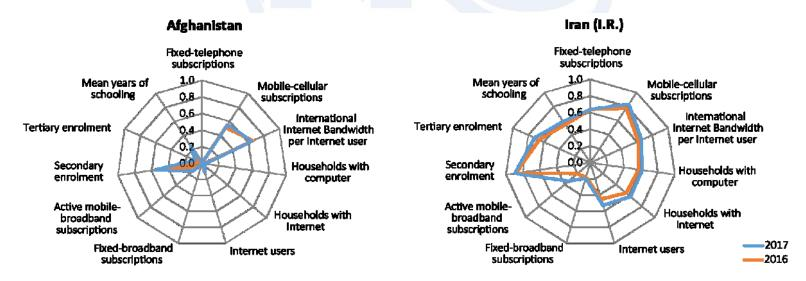




Most dynamic countries – Asia & Pacific

	ge in IDI ranking		Change in IDI value (absolute)				
IDI rank 2017	Rank region	Country	IDI rank change	IDI rank 2017	Rank region	Country	IDI value change
159	34	Afghanistan	6	81	12	Iran (I.R.)	0.54
122	22	Timor-Leste	5	139	27	Lao P.D.R.	0.47
135	26	Myanmar	5	111	19	Indonesia	0.47
139	27	Lao P.D.R.	5	122	22	Timor-Leste	0.46
81	12	Iran (I.R.)	4	80	11	China	0.422
134	25	India	4	135	26	Myanmar	0.419

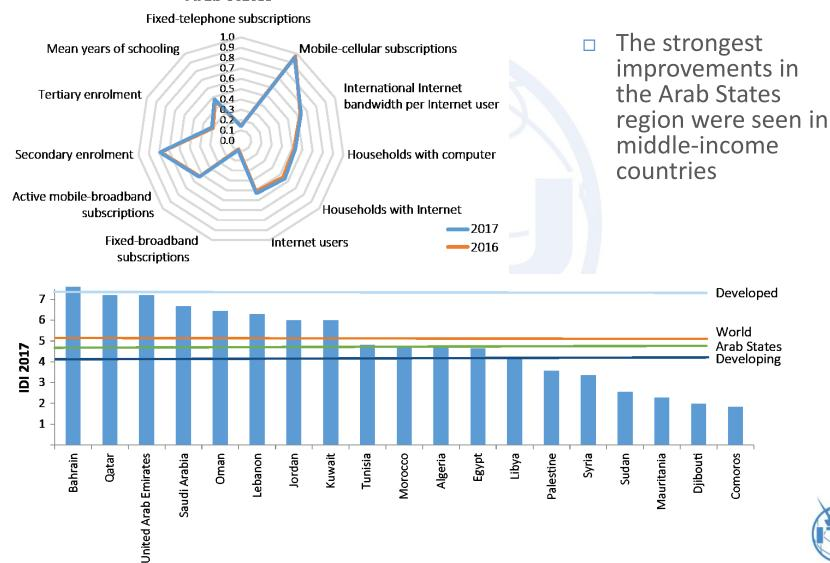
Source: ITU.





IDI 2017 values – Arab States

Arab States

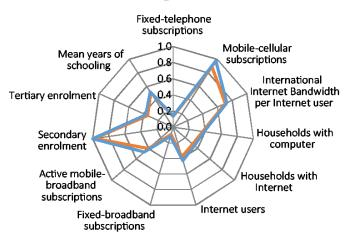


Most dynamic countries – Arab States

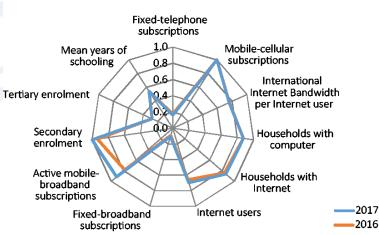
	Change in IDI ranking					in IDI value (absolute)	
IDI rank 2017	Rank region	Country	IDI rank change	IDI rank 2017	Rank region	Country	IDI value change
102	11	Algeria	4	102	11	Algeria	0.34
158	18	Djibouti	3	62	5	Oman	0.29
62	5	Oman	2	71	8	Kuwait	0.23
64	6	Lebanon	1	64	6	Lebanon	0.20
103	12	Egypt	1	100	10	Morocco	0.19
151	17	Mauritania	1				

Source: ITU.

Algeria



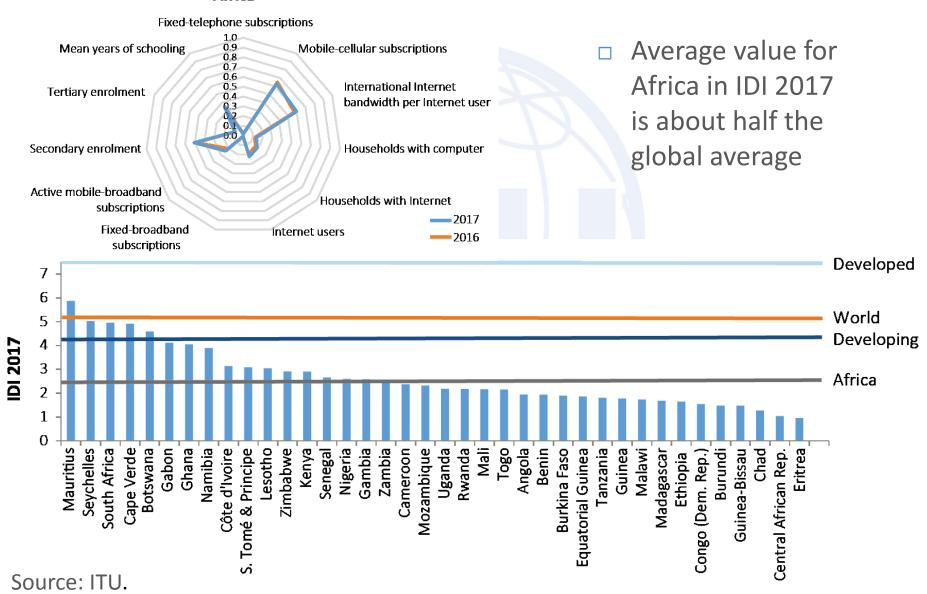
Oman





IDI 2017 values – Africa

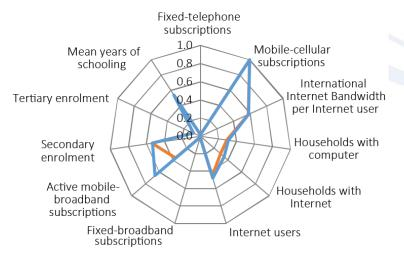
Africa

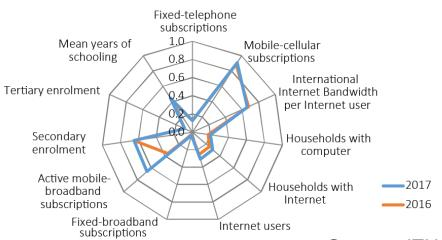


Most dynamic countries – Africa

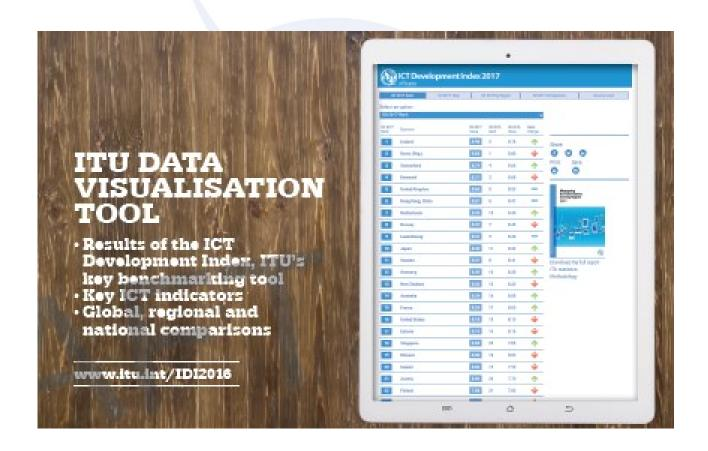
Change in IDI ranking				Change in IDI value (absolute)					
IDI rank 2017	Rank region	Country	IDI rank change	IDI rank Rank Country region					
2	20	Uganda	6	118	8	Namibia	0.57		
4	8	Namibia	5	114	6	Gabon	0.50		
4	6	Gabon	4	72	1	Mauritius	0.36		
6	1	Mauritius	3	146	17	Zambia	0.35		
3	9	Côte d'Ivoire	3	131	9	Côte d'Ivoire	0.30		
3	17	Zambia	3						
2	23	Togo	3						







ITU Data Visualization Tool



www.itu.int/IDI2017



